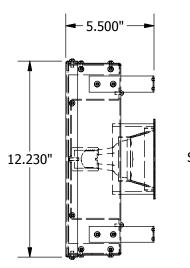


MANUFACTURING • DESIGN • TECHNOLOGY


CL-Concrete (PAR20)

Concrete-Embedded Recessed Pot Light

Designed as a solution for pot light illumination in concrete-based apartments, condos, and professional buildings, the CL-Concrete utilizes a 50w Halogen PAR20 lamp to provide either a spot or flood light distribution that provides easy access to the lamp for bulb replacement.

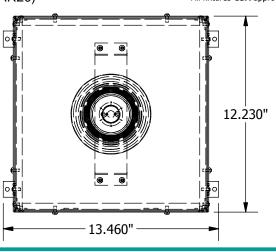


SIDE VIEW

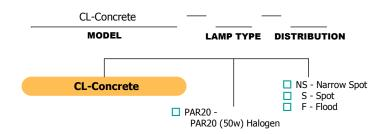


Ū

BOTTOM VIEW



Ordering Logic (Choose from available options)



Colour Options

Housing
White
☐ Black ☐ Custom Colour:
Custom Colour.
Trim
☐ White
Black
Custom Colour:

